

Student Satisfaction Survey

For Academic Year 2023 - 24

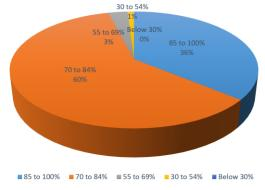
Total Responses received: 4275

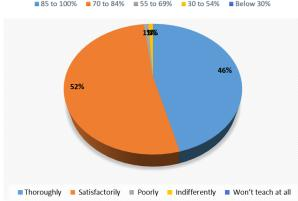
Following are questions for online student satisfaction survey regarding teaching learning process.

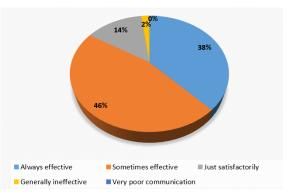
Ouestions

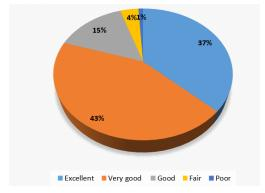
- 1. How much of the syllabus was covered in the class?
 - 4 85 to 100%
 - 3 70 to 84%
 - 2 55 to 69%
 - 1-30 to 54%
 - 0-Below 30%
- 2. How well did the teachers prepare for the classes?
 - 4 -Thoroughly
 - 3 Satisfactorily
 - 2 Poorly
 - 1 Indifferently
 - Won't teach at all
- 3. How well were the teachers able to communicate?
 - 4 Always effective
 - 3 Sometimes effective
 - 2 Just satisfactorily
 - 1-Generally ineffective
 - 0- Very poor communication
- 4. The teacher's approach to teaching can best be described
 - as
 - 4– Excellent
 - 3 Very good
 - 2-Good
 - 1-Fair
 - 0-Poor



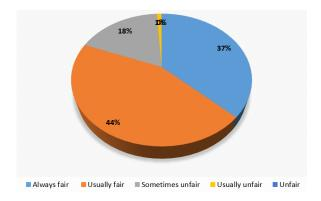




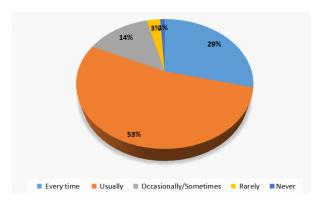




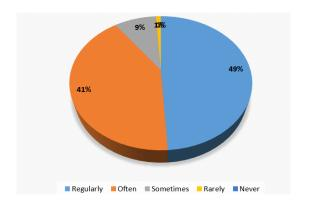
- 5. Fairness of the internal evaluation process by the teachers.
 - 4 Always fair
 - 3 Usually fair
 - 2 Sometimes unfair
 - 1 Usually unfair
 - 0- Unfair



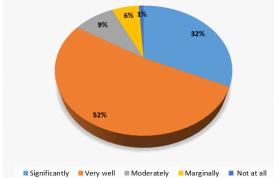
- 6. Was your performance in assignments discussed with you?
 - 4 Every time
 - 3 Usually
 - 2-Occasionally/Sometimes
 - 1 Rarely
 - 0- Never



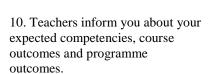
- 7. The Institution takes active interest in promoting internship, student exchange, field visit opportunities for students.
- 4 Regularly
- 3 Often
- 2-Sometimes
- 1 Rarely
- 0- Never



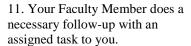
- 8. The teaching and mentoring process in your Institution facilitates you in cognitive, social and emotional growth.
 - 4 Significantly
 - 3 Very well
 - 2 Moderately
 - 1 Marginally
 - 0- Not at all



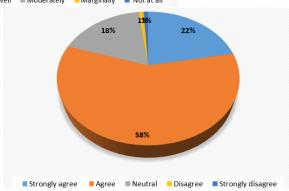
- 9. The institution provides multiple opportunities to learn and grow.
- 4 Strongly agree
- 3 Agree
- 2-Neutral
- 1 Disagree
- 0- Strongly disagree

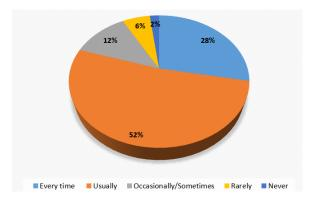


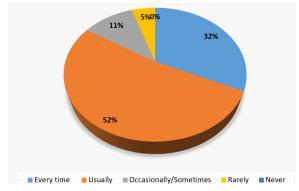
- 4 Every time
- 3 Usually
- 2- Occasionally/Sometimes
- 1 Rarely
- 0- Never



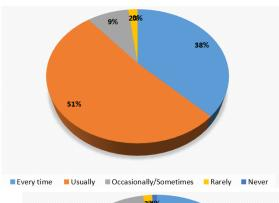
- 4 Every time
- 3 Usually
- 2-Occasionally/Sometimes
- 1 Rarely
- 0 I don't have a mentor

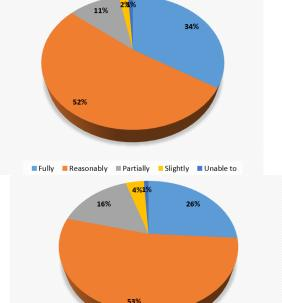


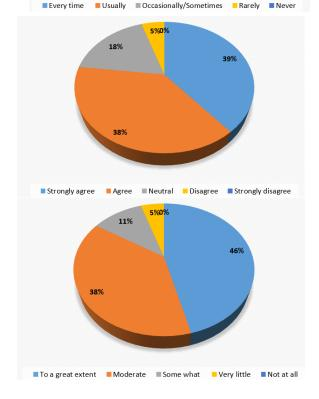




- 12. The teachers illustrate the concepts through examples and applications.
 - 4 Every time
 - 3 Usually
 - 2-Occasionally/Sometimes
 - 1-Rarely
 - 0-Never
- 13. The teachers identify your strengths and encourage you with providing right level of challenges.
 - 4 Fully
 - 3 Reasonably
 - 2-Partially
 - 1 Slightly
 - 0- Unable to
- 14. Teachers are able to identify your weaknesses and help you to overcome them.
 - 4 Every time
 - 3 Usually
 - 2-Occasionally/Sometimes
 - 1 Rarely
 - 0 Never
- 15. The Institution makes effort to engage students in the monitoring, review and continuous quality improvement of the teaching learning process.
- 4 Strongly agree
- 3 Agree
- 2 Neutral
- 1 Disagree
- 0 Strongly disagree
- 16. The institute/ teachers use student centric methods, such as experiential learning, participative learning and problem solving methodologies for enhancing learning experiences.
- 4 To a great extent 3 Moderate
- 2 -Some what 1 -Very little
- 0 Not at all







- 17. Teachers encourage you to participate in extracurricular activities.
- 4 Strongly agree
- 3 Agree
- 2 Neutral
- 1 Disagree
- 0 Strongly disagree
 - 18. Efforts are made by the institute/ teachers to inculcate soft skills, life skills and employability skills to make you ready for the world of work.
 - 4 To a great extent
 - 3 Moderate
 - 2 -Some what
 - 1 Very little
 - 0 Not at all
- 19. What percentage of teachers use ICT tools such as LCD projector, Multimedia, etc. while teaching.
 - 4 Above 90%
 - 3 70 89%
 - 2 50 69%
 - 1 30 49%
 - 0 Below 29%
- 20. Teaching-learning process in your institute is very good.
 - 4 -Strongly agree
 - 3 Agree
 - 2-Neutral
 - 1 Disagree
 - 0 Strongly disagree

